


P.O. BOX 174
TIPTON, KANSAS 67485
DON AND VIRGINIA MONTGOMERY

HISTORY

- STARTED IN 1985 AS A HOBBY IN OUR GARAGE
- ◆ RAISED ABOUT 400 UGLY PHEASANTS IN 1986
- ◆QUIT DAY JOB IN 1995
- ◆ HATCHED OVER 620,000 CHICKS IN 2011 ✓476,000 PHEASANTS
 - √ 87,000 CHUKAR
 - ✓ 57,000 QUAIL
- ◆RAISED 20,000 ADULT PHEASANTS AND 12,000 BREEDERS IN 2011

HATCHERY BUILDING AFTER THIRD ADDITION IN 2003



FOUTH ADDITION TO BUILDING IN 2010





ADDITION IS A NEW CHICK SORTING ROOM IN 2011



HATCHERY BUILDING TODAY

BIOSECURITY STARTS AT THE FRONT DOOR





BREEDER PEN READY FOR THE NEW YEAR



WE EARLY
LIGHT 70% OF
OUR BREEDER
FLOCK



Mother Nature: Snow Storm Followed by Hail

BREEDER PENS WITH NESTING BOXES





NESTING BOX

MAD HEN





USING WAGON FOR EGG PICKUP



AFTERNOON
PICKUP ON
NORTH FARM

DIFFERENT COLORED BASKETS ARE USED TO TRACK EACH FLOCK





EGG WASHING ROOM

A TANKLESS
WATER HEATER
IS NOW USED



MOVING EGGS FROM WASHER TO EGG RACK



CHECKING EGGS FOR CRACKS






Moving Chukar Eggs From Shipping Boxes

EGG COOLING ROOM



EGGS WARMING TO ROOM TEMPERATURE BEFORE BEING SET





THREE OF THE SIX SETTERS IN THIS ROOM



ADDING THREE NATUREFORM I-14 FOR A TOTAL OF 9 SETTERS

OUT WITH THE OLD GREEN ROBBINS







REMOVING EGGS FROM THE SETTER TO BE TRANSFERED TO THE HATCHER



TRANSFERRING EGGS USING FLIPPING TABLE



TRANSFER COMPLETED

MOVING BASKETS INTO HATCHER



OVERCROWDED SORTING ROOM IN 2010





NEW CHICK SORTING ROOM

BOXES STACKED ACCORDING TO CUSTOMER FOR DELIVERY



WE USE PLASTIC BOXES FOR DELIVERY WHEN POSSIBLE





HATCH DAY COUNTING CHICKS INTO BOXES



SEXING CHICKS INTO SEPERATION BOXES

MOVING
BASKET TO
TABLE FOR
MORE SEXING



COUNTING SEXED CHICKS INTO SHIPPING BOXES





WE PROVIDE LUNCH ON HATCH DAY



EVEN TATE GETS LUNCH

THE FUTURE?



MORE CHICK SEXING AFTER LUNCH



DON, I DON'T THINK YOU'RE DOING THAT RIGHT, AGAIN!



MELANISTIC MUTANT CHICKS

QUAIL CHICKS



CHICKS BOXED AND READY FOR DELIVERY





GARY MOVING FULL BOXES

ERIK MOVING
BOXES OUT OF
SORTING ROOM



DELIVERY VEHICLES READY TO ROLL





EXHAUST FAN IN REAR WINDOW OF VAN





UNLOADING THE VAN AT L & L GAME FARM



POWER WASHING THE HATCHING BASKETS

WASHING CHICK BOXES AFTER DELIVERY





BROODER SETUP USING ATTRACTION LIGHTS AND NO RING



CHICKS USING ATTRACTION LIGHT

BROODER BARN SETUP AT L & L GAME FARM





DAY OLD CHICKS USING GROGEL




PEEPERING 5 WEEK OLD CHICKS



CATCHING CHICKS TO BE PEEPERED


USING SNAP RING PLIERS TO APPLY PEEPER





ONE CATCHES AND TWO APPLY PEEPERS


STILL MARRIED EVEN AFTER A DAY OF PEEPERING





GROW OUT PEN WITH KOCHIA WEED ON MAY 15TH


GROWOUT PENS WITH FENCE LINE SPRAYED



GROWOUT PEN MOWED AND READY FOR CHICKS



HAULING BOX READY TO MOVE CHICKS TO PENS



LOADING SIX WEEK OLD CHICKS INTO HAULING BOX





IT IS A DUSTY
JOB BUT ONLY
TAKES ABOUT
SEVEN MINUTES

MOVING HAULING BOX TO FLIGHT PEN





PUSHING CHICKS OUT OF HAULING BOX


CHICKS SCATTERING INTO PEN





LOADING ON TRAILER FOR MOVE TO OTHER FARM

CLEANING THE BROODER ROOM



LOADING BROODER WASTE INTO SPREADER WAGON





BULK BINS

UNLOADING 23 TONS OF FEED





FILLING FEED WAGON IN ABOUT 30 SECONDS

FILLING FEEDERS INSIDE PENS





WEEDS CURLING
SO THEY WON'T
GO THROUGH
TOP OF PEN



TWELVE WEEK OLD BIRDS

PEN MOWED TO BE ABLE TO DRIVE BIRDS



NEW 3-T HAULING CREATS





STACKED ON PALLET AND READY TO MOVE INTO TRAILER

UP TO 1200 ADULT BIRDS ARE HAULED IN THIS TRAILER





SOME LOADS OF ADULT BIRDS ARE HAULED IN BIG BOXES



OTHER IDEAS WE USE

THE EVERFLOW WATER SYSTEM FOR YEAR ROUND WATER




WE USE A SMALL HEATER IN THE WINTER



RAT BAIT STATION



ADDING EXTRA SUPPORTS AS WE USE EXTENTIONS





WRAPPING WIRE TO HOLD CEMENT IN LID

ADDING
CEMENT TO
LID TO HOLD
IT ON



NETS LOWERED IN THE WINTER





GRAVITY FLOW WATER BARELLS FOR BROODER BARNS



GAS INCINERATOR



THE POLARIS RANGERS ARE USED DAILY



EMPTY PENS MEAN



TIME TO TAKE GRANDSON HUNTING





